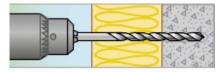
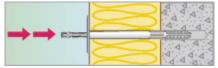
INSULATION HOLDER + WASHER

Mounting

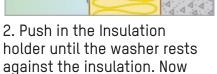




1. Drill a hole Ø10 mm through the insulation into the wall material. Drill depth in concrete min. 40 mm.



knock in the pin. For soft insulation, the extra washer is pushed onto the insulation holder before installation.



3. Installation is complete.